

2024/2025 TRAIL MAP











BEST




BY THE NUMBERS

WITH THE HIGHEST BASE LODGE ELEVATION IN NEW ENGLAND, WE GET MORE NATURAL SNOW AND BETTER TEMPS TO MAKE SURE IT STICKS.



LOCAL LODGING

Ski and stay on the mountain in one of our condo villages, or retreat to an inn, B&B, or lake side camp in nearby Rangeley. Our lodging partners at Morton & Furbish Vacation Rentals offer the best possible ski-and-stay experience on and off the mountain.





Check availability at RANGELEYRENTALS.COM

SADDLEBACK REALTY



Stop by our Real Estate Center at the base area for an inside peek at Saddleback's latest real estate opportunities. Take a tour and chat with our team about new construction.

> Visit SADDLEBACKMAINEREALTY.COM for floor plans and more information.

RENTALS & RETAIL

Whether you're sipping a beer outside at Sneaky Pete's, upstairs in the Pub enjoying a signature

pizza, or dining from a seat at The Nest - our mid-

mountain restaurant - Saddleback has a variety of

food & drink options as good as our views.

For hours & menus visit

SADDLEBACKMAINE.COM

NGRY OR THIRSTY?

SNEAKY PETE'S

TINY CABIN

THE NEST

AT 3,620'

No matter if you're a novice skier or seasoned shredder. the Saddleback Rental Shop is stocked full of rental skis, snowboards, and boots, plus high-performance uphill touring setups. Reserve online to guarantee availability.

THE PUB

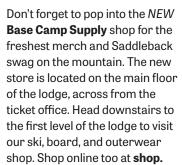
THE

AT SADDLEBACK

MARKET CAFÉ

Get your gear dialed in with our waxing and tuning specials too





saddlebackmaine.com!



terrain, but summer and fall bring plenty of fun too. From downhill mountain biking to dining, hiking to concerts and events, the good times at Saddleback last all year round. Plus, our epic views make for great "I Dos," so book a date to get #mountainmarried at Saddleback.

Learn more about wedding venue options available at **SADDLEBACKWEDDINGSMAINE.COM**



THE ROGER PAGE SKI & RIDE SCHOOL

With over 40 acres of gentle beginner terrain, class is always in session here at Saddleback. Our instructors will have you smiling at every turn as you glide down greens, ride the new Molly Chunkamunk moving carpet, or hit the Happy Garrison Glades. No matter your level, we make learning fun! Availability is limited.

- SKI LESSONS
- SNOWBOARD LESSONS
- · SEASON-LONG **WEEKEND PROGRAMS** · LOLLIPOP RACES!

CHAP THANK YOU TO OUR **SUMMIT LEVEL SPONSOR:**

2025 MOUNTAIN EVENTS

LIFT & TRAIL HOURS

Lifts open at 8:30 AM on weekends/holidays and 9:00 AM on weekdays.

Please note: Spring Season (beginning mid-to-late March 2025), lifts and guest services will shift 1 hour later.

Uphill Travel: uphill access is only permitted 1-hour before daily lift service commences. Before going uphill, please check our website for uphill trail notices.

Lifts and trails close as follows:

KENNEBAGO QUAD 3:40 **CUPSUPTIC T-BAR** 3:50 **RANGELEY HI-SPEED QUAD** 3:50 3:40 **SOUTH BRANCH QUAD SANDY OUAD** 3:50

MOLLY CHUNKAMUNK (operated as needed for ski school)

KENNEBAGO STEEPS TRAILS

(Casablanca closes 25 minutes before last chair)

ALL OTHER TRAILS

*Lift hours of operation are subject to change. Lifts and/or trails may close due

to weather and trail conditions. The best way to stay in the know is to check the Mountain Report and interactive map at saddlebackmaine.com.

> GUEST SERVICES: 207-864-5671 SKI PATROL: 207-864-5671 EX. 214



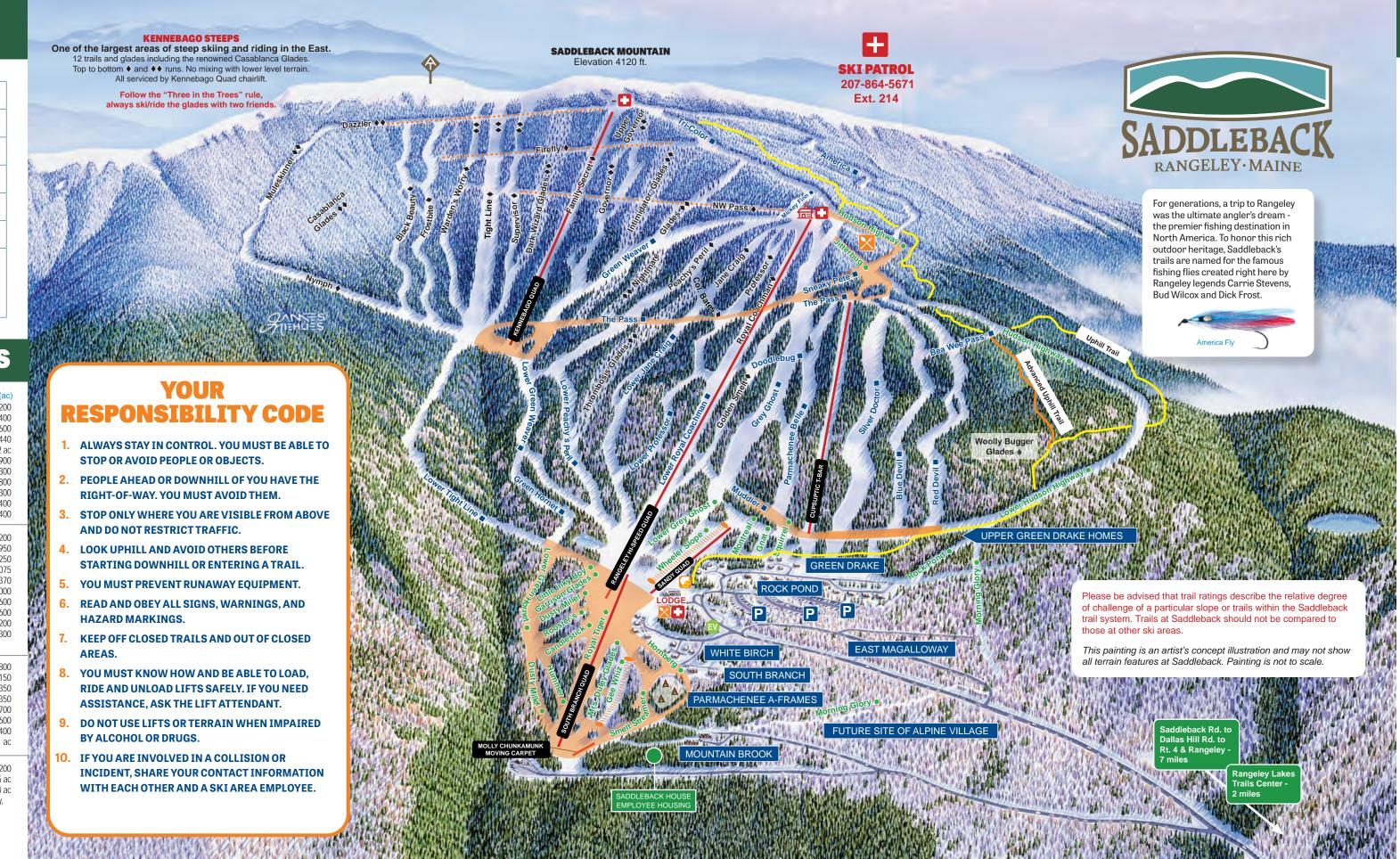
A LITTLE SOMETHING FOR EVERYONE.

MAP KEY

•	Easier	å	Warming Hut
	More Difficult		First Aid
♦	Most Difficult	P	Parking
* *	Extremely Difficult	X	Food
100	Terrain Park		Sneaky Pete's
	SLOW ZONE	EV	EV Chargers
••••	Traverse	SADDLEBACK REAL ESTATE	
~	Uphill Trail (UT) Advanced UT		

TRAI	LS & DESIG	CONTRACTOR
Easier ●	* Candlestick Maker	Length in ft. or area in acres (ac)
More Difficult	* America	* Parmachenee Belle
Most Difficult ♦	Black Beauty 2500 Colonel Bates 900 Family Secret 2700 * Firefly 1300 Frostbite 2500 Golden Smelt 2600 Jane Craig - upper 1250 NW Pass 2250	Nymph
Extremel Difficult	y* Dazzler	Muleskinner

* Snowmaking



SKI & RIDE with CARE

BE ALERT!

Alpine skiing and snowboarding are challenging and potentially hazardous recreational activities. Be alert to ever changing mountain conditions, weather, visibility, and snow surfaces. Many natural and man-made obstacles, including other skiers and riders, exist on the mountain and may cause serious injury or death to you if you do not take notice of these obstacles. Sledding. sliding, and tubing are prohibited on all ski/ride trails, the Terrain Park, and around the Lodge at all times. Your safety is directly affected by your judgment. Failure to ski or ride responsibly may result in the loss of your skiing/riding privileges. Please stay away from snowmaking, grooming and snowmobile equipment at ALL times.

BE ADVISED

All poles and/or flags, fencing, signage and padding on equipment or objects or other forms of marking devices are used by the ski area to inform you of the presence or location of a potential obstacle or hazard. These markers are no guarantee of your safety and will not protect you from injury. It is your responsibility to avoid potential obstacles or hazards.

RIDING LIFTS

Saddleback has 4 chairlifts, 1 t-bar and 1 moving carpet. If you are unfamiliar with the use of any lift or do not have the ability to use one safely, ask the lift operator or assistant for instructions BEFORE attempting to load or unload from the lift. When riding in chairlifts please always lower the retention bar.

LEARNING AREAS

The trails located around the South Branch Chairlift are designated as Slow Areas and may be congested. Please go slowly and use extra caution here.

TRAIL CONDITIONS

Conditions change throughout the day. Check with Ski Patrol or Ticket Office for current conditions and ski/ride on groomed trails if you are uncertain of conditions on other trails.

BOUNDARY to BOUNDARY SKIING

Boundary to Boundary is defined as the area between Muleskinner and Hudson Highway. No sled rescue is available beyond Muleskinner and Hudson Highway. Boundary-to-Boundary means skiers and boarders may, at their own risk, ski/ride the woods within open trail boundaries. This type of skiing is for highly advanced skiers and riders.

- Do not ski/ride into areas or trails that are closed.
- · Gladed terrain is left in its natural state; it contains unmarked
- hazards such as cliffs, rocks and fallen trees.
- · Do not ski alone please always go with a partner(s). Enter and exit the woods from an open trail only.
- Do not proceed past roped off areas.
- · Beware of unmarked obstacles and hazards in the woods.

Saddleback, Inc. assumes no responsibility for damaged ski/ride equipment or the safety, injury, or death to skiers/riders who venture from marked trails or while using marked trails. Rescue of an injured person from an unmarked area is extremely difficult and takes considerably longer than a normal rescue. Not all trails are closed by the Patrol at the end of the day, especially the glade trails. Entering the woods from marked trails is your choice and you, alone, are responsible. Ski & Ride Smart - Ski & Ride Safe!

PARKSMART (Freestyle Terrain)

Using Freestyle Terrain exposes you to risk of serious injury or death. Inverted aerial maneuvers are not allowed at Saddleback.

Start Small Work your way up. Build your skill.

Make a Plan Every feature. Every time.

Always Look Before you drop.

Respect The features and other users.

Take it Easy Know your limits. Land on your feet.